


FSIGN DEPARTMENT 5508 LONAS ROAD (VILLE, TENNESSEE 3790)



PILOT TRAVEL CENTE

REVISION DESCRIPTION: INT.:

COPYRIGHT, 2020 (UNPUBLISHED)
PILOT FLYING J
CONFIDENTIAL
THIS DRAWING IS CONFIDENTIAL


SHEET:

SS1

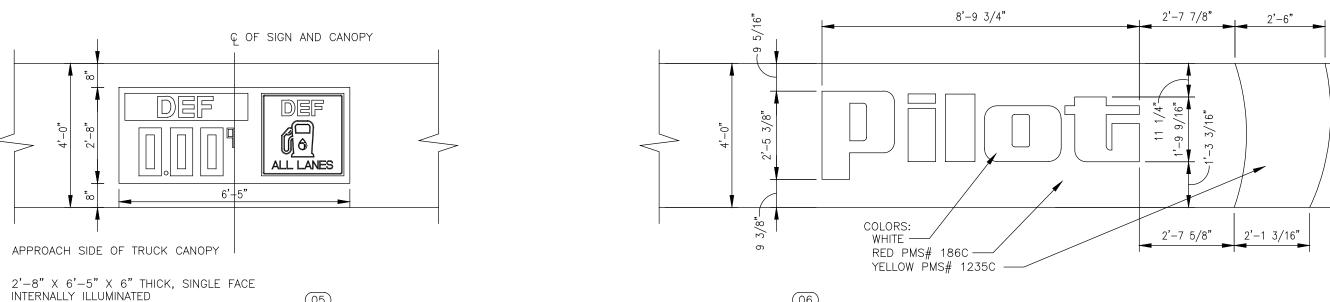
# 3'-0" x 8'-0" DOUBLE FACE "PILOT" IS WHITE RED (PMS# 186C) DARK RED (PMS# 187C) YELLOW (PMS# 1235C) SQUARE FOOTAGE: 24.00 S.F. — 1'-6" x 5'-0" DOUBLE FACE FRESH FORWARD IMAGE "SUBWAY" YELLOW, PMS 7548C "SUB" COPY GREEN, PMS 2426C: "WAY" COPY & "TM" SQUARE FOOTAGE: 7.50 S.F. Unleaded #2 Diesel - 2'-3" x 8'-0" DOUBLE FACE NUMBERS ARE PLASTIC FLANGE IS YELLOW (PMS# 108-C) SQUARE FOOTAGE: 18.00 S.F. 49.50 TOTAL SF

#### SIGN NOTES

- (01) "PILOT" MID RISE SIGN FURNISHED BY OWNER, INSTALLED BY SIGN SUPPLIER. CONCRETE FOUNDATION INSTALLED BY SIGN SUPPLIER.
- "TRUCK SCALE" INTERNALLY ILLUMINATED SIGN FURNISHED AND INSTALLED BY TRUCK SCALE SUPPLIER. CONCRETE FOUNDATION BY TRUCK SCALE SUPPLIER, ELECTRICAL PROVIDED TO SCALE BY CONTRACTOR.
- "AUTO ENTRY/EXIT" DIRECTIONAL SIGN FURNISHED BY OWNER, INSTALLED BY SIGN SUPPLIER. CONCRETE FOUNDATION.
- "TRUCK ENTRY/EXIT" DIRECTIONAL SIGN FURNISHED BY OWNER, INSTALLED BY SIGN SUPPLIER. CONCRETE FOUNDATION.
- 05) DEF LED PRICER SIGN FURNISHED BY OWNER, INSTALLED BY SIGN SUPPLIER. ELECTRICAL INSTALLED BY CONTRACTOR.
- 06 "PILOT" CANOPY LOGO FURNISHED AND INSTALLED BY CANOPY SUPPLIER. 07) "PILOT" BUILDING SIGN FURNISHED BY OWNER, INSTALLED BY SIGN SUPPLIER.
- (08) "WELCOME DRIVERS" BUILDING SIGN FURNISHED BY OWNER, INSTALLED BY SIGN SUPPLIER.
- (09) "PJ FRESH" BUILDING SIGN FURNISHED AND INSTALLED BY SIGN SUPPLIER. ELECTRICAL INSTALLED BY CONTRACTOR.
- (10) "CINNABON" BUILDING SIGN FURNISHED AND INSTALLED BY SIGN SUPPLIER.
- (11) "AUNTIE ANNE'S" BUILDING SIGN FURNISHED AND INSTALLED BY SIGN SUPPLIER.
- (12) "SUBWAY" BUILDING SIGN FURNISHED AND INSTALLED BY SIGN SUPPLIER.
- 13 "PED-XING" SIGN FURNISHED AND INSTALLED BY CONTRACTOR.
- "HANDICAP PARKING" POLE MOUNTED SIGNS, FURNISHED AND INSTALLED BY CONTRACTOR. (SEE CIVIL DETAILS FOR MOUNTING INSTRUCTIONS).
- 15) "PASSENGER LOADING ZONE ONLY" SIGN FURNISHED AND INSTALLED BY CONTRACTOR.



			 _//
DRAWN BY: MMB   PROJECT: 222-05	REVISION DESCRIPTION: INT.:		
DATE: 02/14/20	REV:		
DATE: (	ATE: REV:		



# CANOPY SIGNS

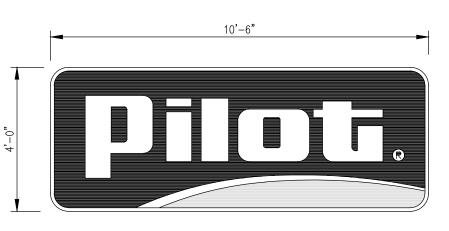
NUMBERS ARE ELECTRONIC

SQUARE FOOTAGE: 17.11 S.F.

LED DISPLAY

FLANGE IS BLACK

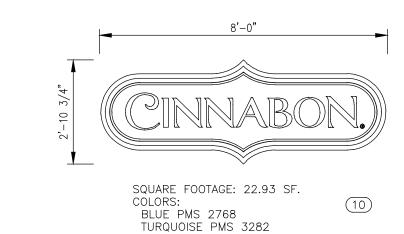
SCALE: 3/8" = 1'-0"



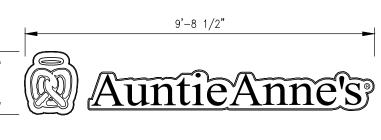
SQUARE FOOTAGE: 42 SF. COLORS: RED - PMS# 186C DARK RED - PMS# 187C YELLOW - PMS# 1235C SINGLE FACE WALL SIGN WITH BLACK CABINET AND




SQUARE FOOTAGE: 27.50 SF. PJ FRESH IMAGE LETTERS: WHITE AND GREEN (PMS# 368) BACKGROUND: BLACK SINGLE FACE WALL SIGN WITH BLACK CABINET AND



3M 3630-236



SQUARE FOOTAGE: 16.94 SF. AUNTIE ANNE'S PRETZEL LOGO AND LETTERS 3M SCOTCHCAL VINYL COLORS: TRANSLUCENT SUNFLOWER YELLOW #3630-25 TRANSLUCENT BRISTOL BLUE #3630-97
TRANSLUCENT PRINTED VINYL TO MATCH PMS BURNT YELLOW #145C WALL SIGN WITH BLACK CABINETS (11)



(12)

ENTER

DOUBLE FACE SIGN INTERNALLY ILLUMINATED SQUARE FOOTAGE: 18.00 SF.

CAT SCALE SIGN

SCALE: 3/16" = 1'-0"

ENTER SIDE A

EXIT SIDE B

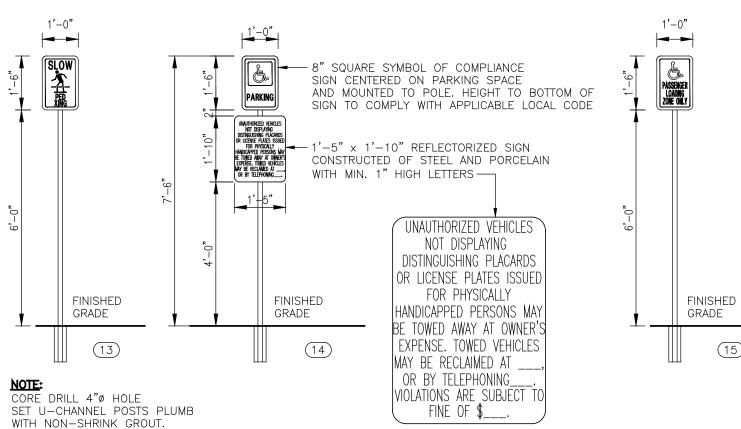
INDIVIDUAL WHITE LETTERS, INTERNALLY ILLUMINATED,

DARK BRONZE ANODIZED CABINET

SQUARE FOOTAGE: 30.37 SF. COLORS: YELLOW, PMS 7548C "SUB" COPY GREEN, PMS 2426C: "WAY" COPY & "TM" INDIVIDUAL LETTERS ON BLACK RACEWAY.

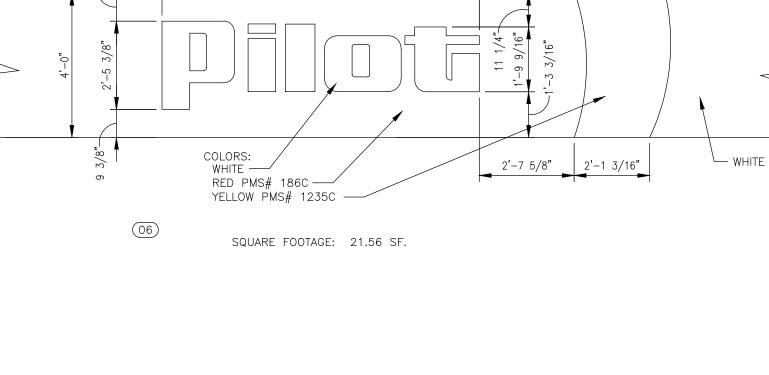
## **BUILDING SIGNS**

SCALE: 3/8" = 1'-0"



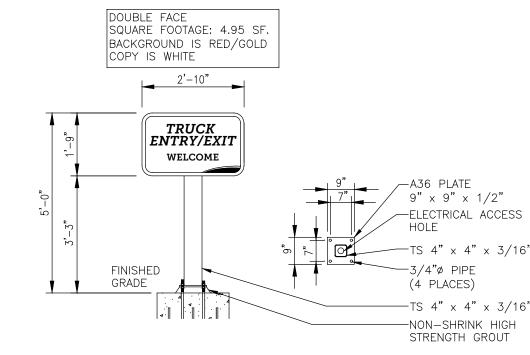
### FREESTANDING SIGNS

SCALE: 3/8" = 1'-0"



#### DOUBLE FACE SQUARE FOOTAGE: 4.95 SF. BACKGROUND IS RED/GOLD COPY IS WHITE AUTO ENTRY/EXIT WELCOME 9" x 9" x 1/2" ELECTRICAL ACCESS ─3/4"ø PIPE FINISHED GRADE (4 PLACES) $-TS 4" \times 4" \times 3/16"$ -NON-SHRINK HIGH STRENGTH GROUT

DIRECTIONAL SIGNS SCALE: 3/8" = 1'-0"



DIRECTIONAL SIGNS

"TRUCK SCALE" INTERNALLY ILLUMINATED SIGN FURNISHED AND INSTALLED BY TRUCK SCALE SUPPLIER. CONCRETE FOUNDATION BY TRUCK SCALE SUPPLIER, ELECTRICAL PROVIDED TO SCALE BY CONTRACTOR.

"AUTO ENTRY/EXIT" DIRECTIONAL SIGN FURNISHED BY OWNER, INSTALLED BY SIGN SUPPLIER. CONCRETE FOUNDATION.

"TRUCK ENTRY/EXIT" DIRECTIONAL SIGN FURNISHED BY OWNER, INSTALLED BY SIGN SUPPLIER. CONCRETE FOUNDATION.

SIGN NOTES

"PILOT" MID RISE SIGN FURNISHED BY OWNER, INSTALLED BY SIGN SUPPLIER. CONCRETE FOUNDATION INSTALLED BY SIGN SUPPLIER.

05) DEF LED PRICER SIGN FURNISHED BY OWNER, INSTALLED BY SIGN SUPPLIER. ELECTRICAL INSTALLED BY CONTRACTOR. (06) "PILOT" CANOPY LOGO FURNISHED AND INSTALLED BY CANOPY SUPPLIER.

(07) "PILOT" BUILDING SIGN FURNISHED BY OWNER, INSTALLED BY SIGN SUPPLIER.

(08) "WELCOME DRIVERS" BUILDING SIGN FURNISHED BY OWNER, INSTALLED BY SIGN SUPPLIER.

(09) "PJ FRESH" BUILDING SIGN FURNISHED AND INSTALLED BY SIGN SUPPLIER. ELECTRICAL INSTALLED BY CONTRACTOR.

10 "CINNABON" BUILDING SIGN FURNISHED AND INSTALLED BY SIGN SUPPLIER.

(11) "AUNTIE ANNE'S" BUILDING SIGN FURNISHED AND INSTALLED BY SIGN SUPPLIER.

12) "SUBWAY" BUILDING SIGN FURNISHED AND INSTALLED BY SIGN SUPPLIER.

(13) "PED-XING" SIGN FURNISHED AND INSTALLED BY CONTRACTOR.

"HANDICAP PARKING" POLE MOUNTED SIGNS, FURNISHED AND INSTALLED BY CONTRACTOR. (SEE CIVIL DETAILS FOR MOUNTING INSTRUCTIONS).

(15) "PASSENGER LOADING ZONE ONLY" SIGN FURNISHED AND INSTALLED BY CONTRACTOR.

 $-TS 4" \times 4" \times 3/16"$ 

SCALE: 3/8" = 1'-0"

STREET)

ES A 0

5 (HAYNE SIDGE, MA

400 ROUTE 15 STURBRI

CENTER

PILOT TR

IDING, DIRECTIONAL CANOPY SIGNS

FREESTAN AND (

CONFIDENTIAL
THIS DRAWING IS CONFIDENTIAL.
NO USE OR DISCLOSURE OF THIS DRAWING
IS PERMITTED, EXCEPT AS EXPRESSLY
AUTHORIZED BY PILOT FLYING J

SHEET: