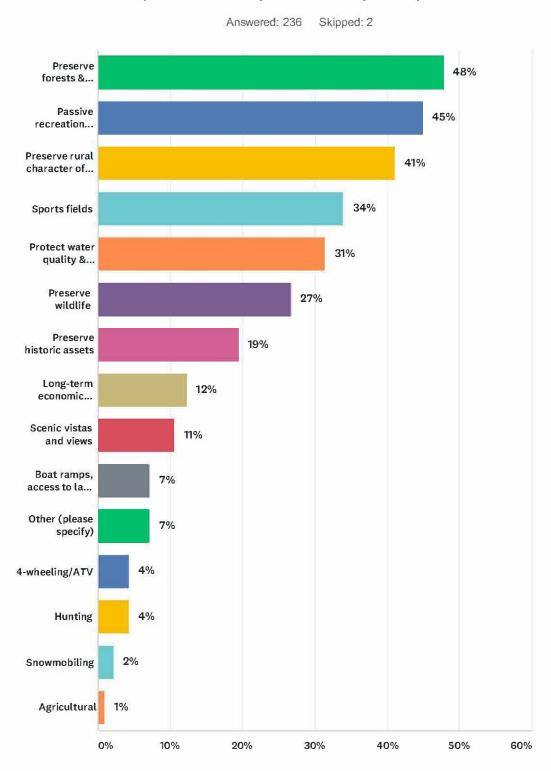
Appendix

Appendix F: Sturbridge Open Space and Recreation Plan Survey Results

Q1 What are YOUR top three (3) most important reasons for the Town to acquire and/or preserve open space?

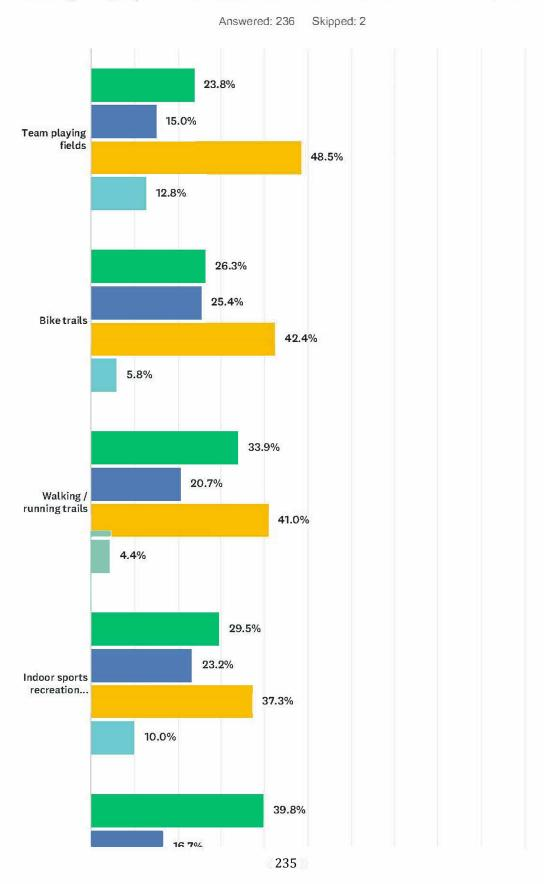


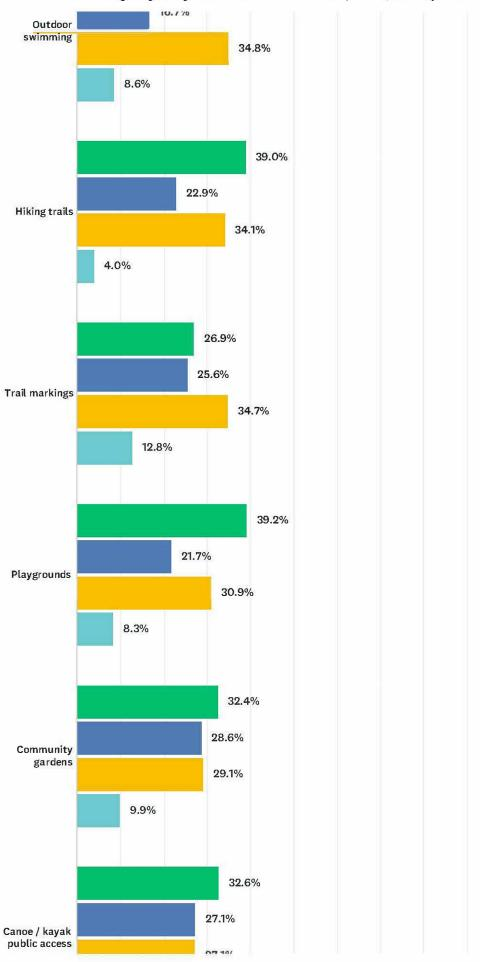
| ANSWER CHOICES | RESPONSES | |
|---|-----------|-----|
| Preserve forests & woodlands | 48% | 113 |
| Passive recreation (i.e. hiking, horseback riding, snowshoeing) | 45% | 106 |

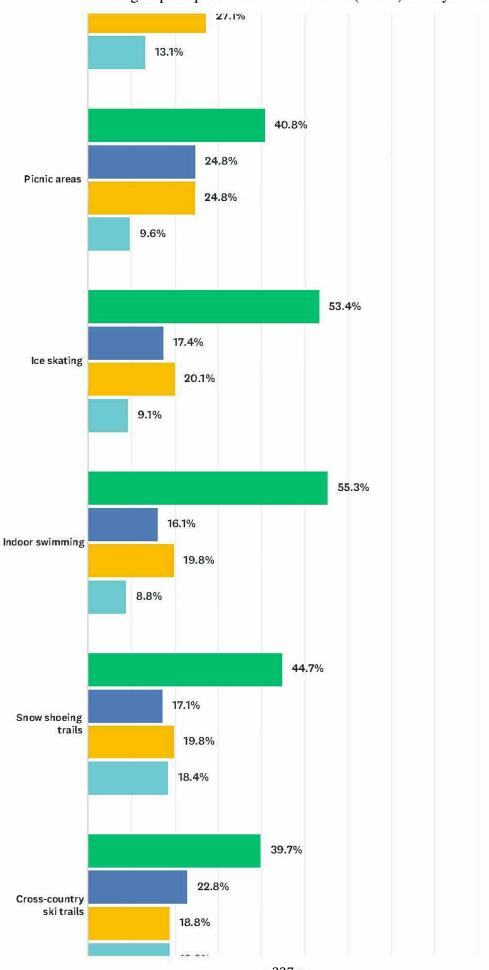
| Preserve rural character of town | 41% | 97 |
|--|-----|----|
| Sports fields | 34% | 80 |
| Protect water quality & resources | 31% | 74 |
| Preserve wildlife | 27% | 63 |
| Preserve historic assets | 19% | 46 |
| Long-term economic benefits | 12% | 29 |
| Scenic vistas and views | 11% | 25 |
| Boat ramps, access to lakes and rivers | 7% | 17 |
| Other (please specify) | 7% | 17 |
| 4-wheeling/ATV | 4% | 10 |
| Hunting | 4% | 10 |
| Snowmobiling | 2% | 5 |
| Agricultural | 1% | 2 |
| Total Respondents: 236 | | |

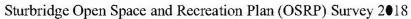
| # | OTHER (PLEASE SPECIFY) | DATE |
|----|---|--------------------|
| 1 | Don't need any more, have too much now | 4/2/2018 3:38 PM |
| 2 | Mountain biking | 3/29/2018 6:53 PM |
| 3 | Dog walk park | 3/27/2018 11:01 AM |
| 4 | Off leash dog walking | 3/27/2018 9:35 AM |
| 5 | 2 | 3/22/2018 2:51 PM |
| 6 | Pet and kid friendly open spaces | 3/21/2018 9:15 PM |
| 7 | We need a dog park! | 3/20/2018 5:46 PM |
| 8 | Pet friendly space - dog park. | 3/19/2018 9:45 PM |
| 9 | NOT rec fields. | 3/19/2018 5:45 PM |
| 10 | Na | 3/19/2018 3:16 PM |
| 11 | Dog Park | 3/19/2018 2:32 PM |
| 12 | dog park | 3/18/2018 10:12 PM |
| 13 | Youth Center | 3/18/2018 12:54 PM |
| 14 | None. We have enough. | 3/14/2018 1:29 PM |
| 15 | Bike paths sidewalks | 3/10/2018 10:33 PM |
| 16 | Paths for bike riding (not necessarily paved) | 3/9/2018 10:38 PM |
| 17 | Community gathering. A dog park would be great. | 3/9/2018 2:04 PM |

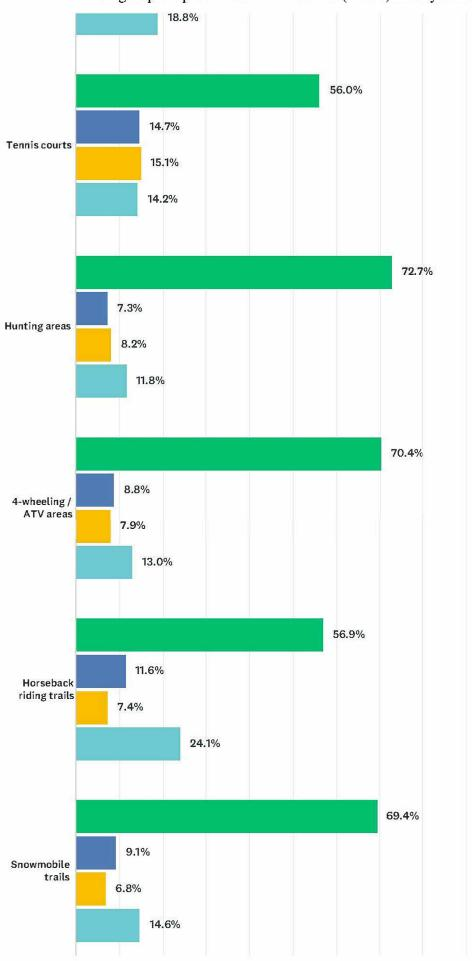
Q2 Which of the following recreational activities do you feel the Town of Sturbridge needs more of and if it is needed, please indicate whether you are willing to pay more taxes in order for the town to provide it?











20% 30% 0% 10% 40% 50% 60% 70% 80% 90% 100%

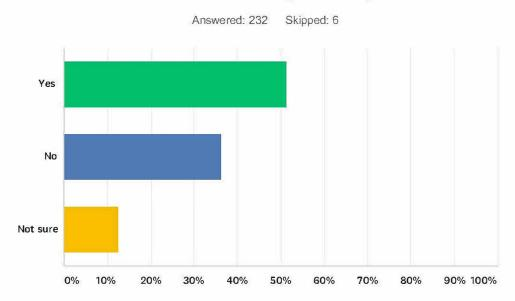
Does NOT Need

Needs but NOT willing to pay more taxes

Needs and I am willing to pay more taxes 🔀 Don't Know/Not Applicable

| | DOES NOT NEED | NEEDS BUT NOT WILLING TO PAY MORE TAXES | NEEDS AND I AM WILLING TO PAY MORE TAXES | DON'T KNOW/NOT APPLICABLE | TOTAL | WEIGHTED AVERAGE |
|-------------------------------------|---------------------|---|--|---------------------------------|-------|---------------------|
| Team playing fields | 23.8% 54 | 15.0% 34 | 48.5% 110 | 12.8% 29 | 227 | 2.50 |
| Bike trails | 26.3% 59 | 25.4% 57 | 42.4% 95 | 5.8% 13 | 224 | 2.28 |
| Walking / running trails | 33.9% 77 | 20.7% 47 | 41.0% 93 | 4.4% 10 | 227 | 2.16 |
| Indoor sports recreation facilities | 29.5% 65 | 23.2% 51 | 37.3% 82 | 10.0% 22 | 220 | 2.28 |
| Outdoor swimming | 39.8% 88 | 16.7% 37 | 34.8% 77 | 8.6% 19 | 221 | 2.12 |
| Hiking trails | 39.0% 87 | 22.9% 51 | 34.1% 76 | 4.0% 9 | 223 | 2.03 |
| Trail markings | 26.9% 59 | 25.6% 56 | 34.7% 76 | 12.8% 28 | 219 | 2.33 |
| Playgrounds | 39.2% 85 | 21.7% 47 | 30.9% 67 | 8.3% 18 | 217 | 2.08 |
| Community gardens | 32.4% 69 | 28.6% 61 | 29.1% 62 | 9.9% 21 | 213 | 2.16 |
| Canoe / kayak public access | 32.6% 72 | 27.1% 60 | 27.1% 60 | 13.1% 29 | 221 | 2.21 |
| Picnic areas | 40.8% 89 | 24.8% 54 | 24.8% 54 | 9.6% 21 | 218 | 2.03 |
| Ice skating | 53.4% 117 | 17.4% 38 | 20.1% 44 | 9.1% 20 | 219 | 1.85 |
| Indoor swimming | 55.3% 120 | 16.1% 35 | 19.8% 43 | 8.8% 19 | 217 | 1.82 |
| Snow shoeing trails | 44.7% 97 | 17.1% 37 | 19.8% 43 | 18.4% 40 | 217 | 2.12 |
| Cross-country ski trails | 39.7% 89 | 22.8% 51 | 18.8% 42 | 18.8% 42 | 224 | 2.17 |
| Tennis courts | 56.0% 122 | 14.7% 32 | 15.1% 33 | 14.2% 31 | 218 | 1.88 |
| Hunting areas | 72.7% 160 | 7.3% 16 | 8.2% 18 | 11.8% 26 | 220 | 1.59 |
| 4-wheeling / ATV areas | 70.4% 152 | 8.8% 19 | 7.9% 17 | 13.0% 28 | 216 | 1.63 |
| Horseback riding trails | 56.9% 123 | 11.6% 25 | 7.4% 16 | 24.1% 52 | 216 | 1.99 |
| Snowmobile trails | 69.4% 152 | 9.1% 20 | 6.8% 15 | 14.6% 32 | 219 | 1.67 |

Q3 Do you feel there are adequate protected open space and recreational properties in your neighborhood?



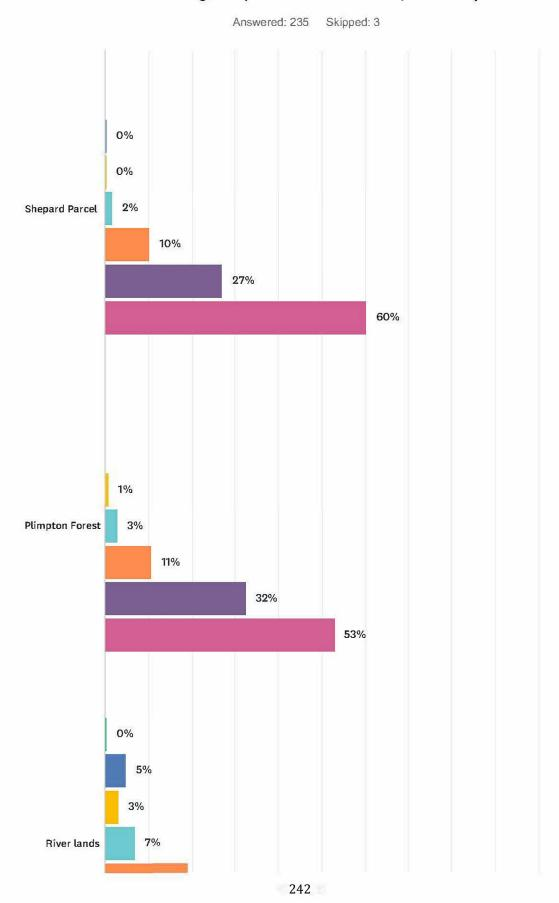
| ANSWER CHOICES | RESPONSES | |
|----------------|-----------|-----|
| Yes | 51.29% | 119 |
| No | 36.21% | 84 |
| Not sure | 12.50% | 29 |
| TOTAL | | 232 |

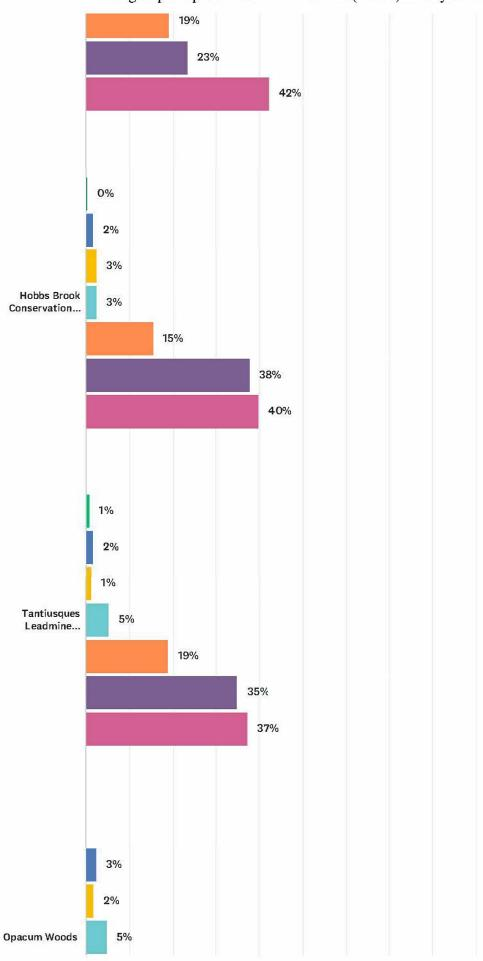
Q4 Currently the Town is made up of 32% Open space, 9% Chapter land, 48% Residential, 6% Commercial/Industrial, and 5% Exempt. Please indicate whether you think each of these percentages should increase, decrease, or remain the same.

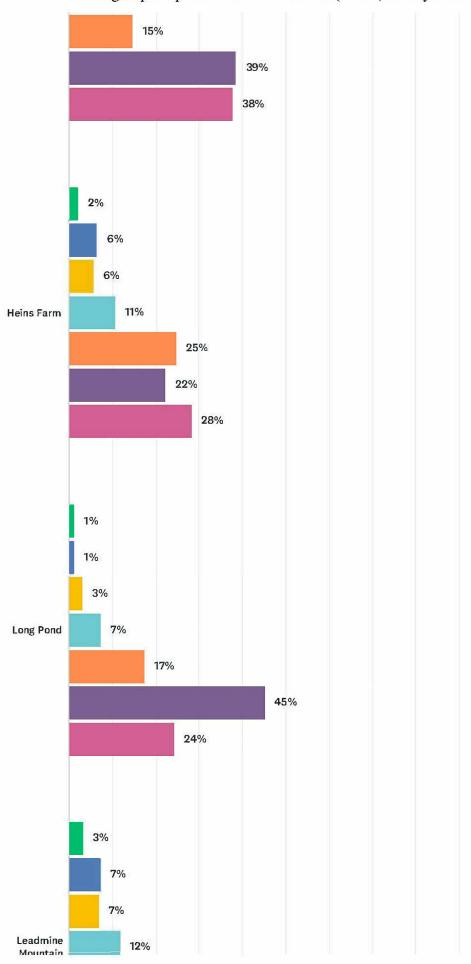


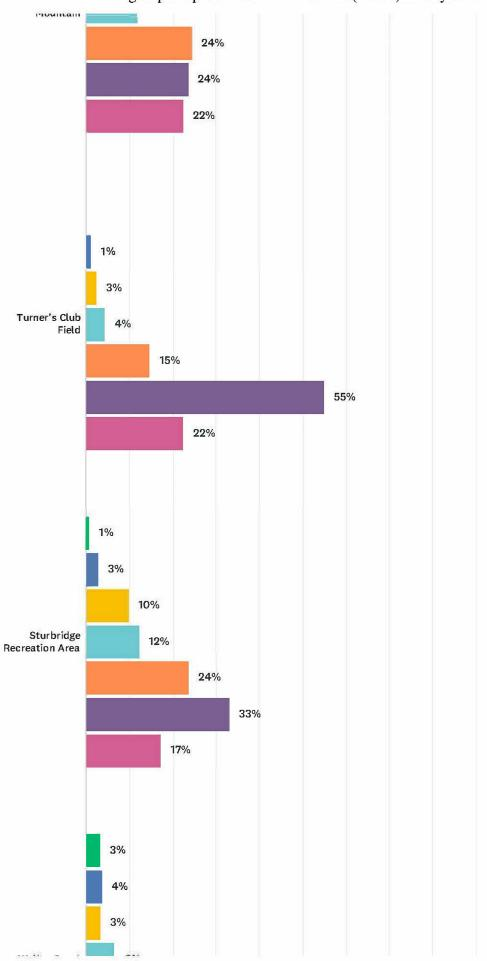
(no label) **INCREASE DECREASE REMAIN THE SAME** TOTAL 52.5% 7.4% 40.2% 32% Open space 107 15 82 204 9% Chapter land 21.6% 12.6% 65.8% 41 24 125 190 18.2% 48% Residential 10.6% 71.2% 198 21 36 141 6% Commercial/Industrial 44.6% 7.8% 47.5% 91 16 97 204 5% Exempt 5.3% 22.3% 72.3% 10 42 136 188

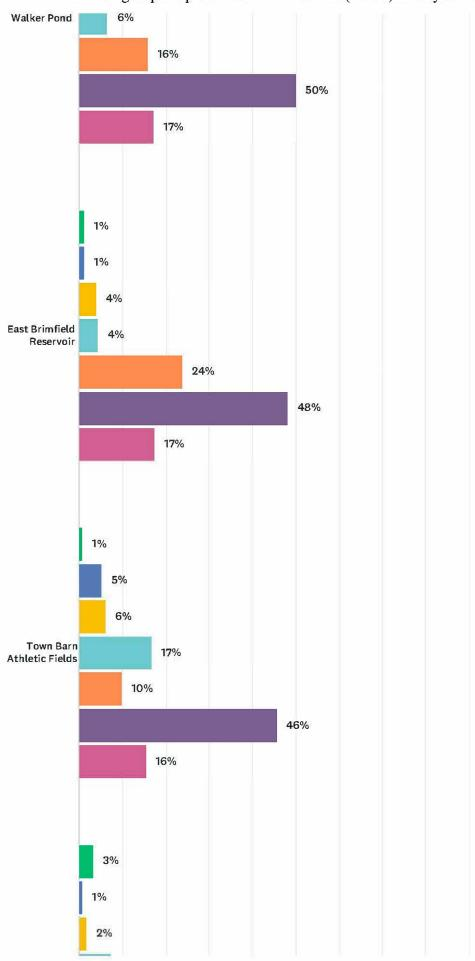
Q5 How often do you use the following recreation or open space areas in Sturbridge? (Check one box per row)

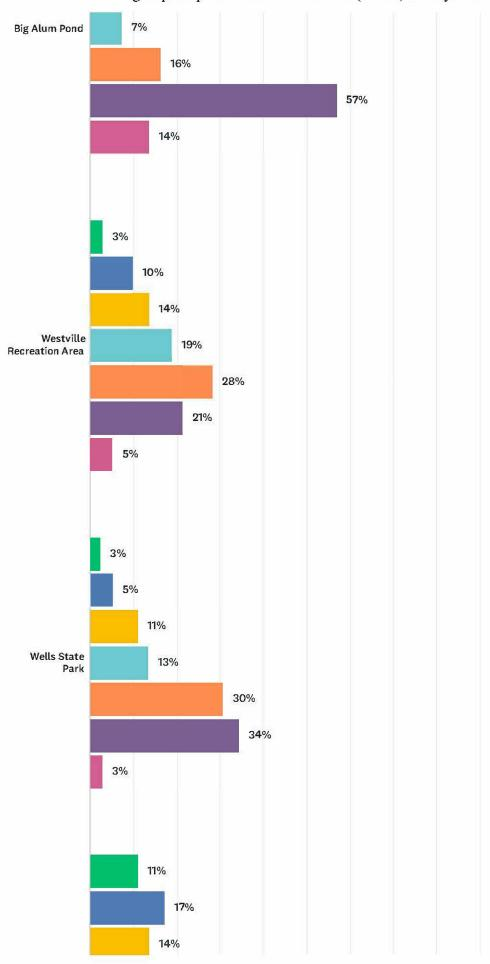


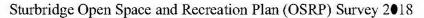


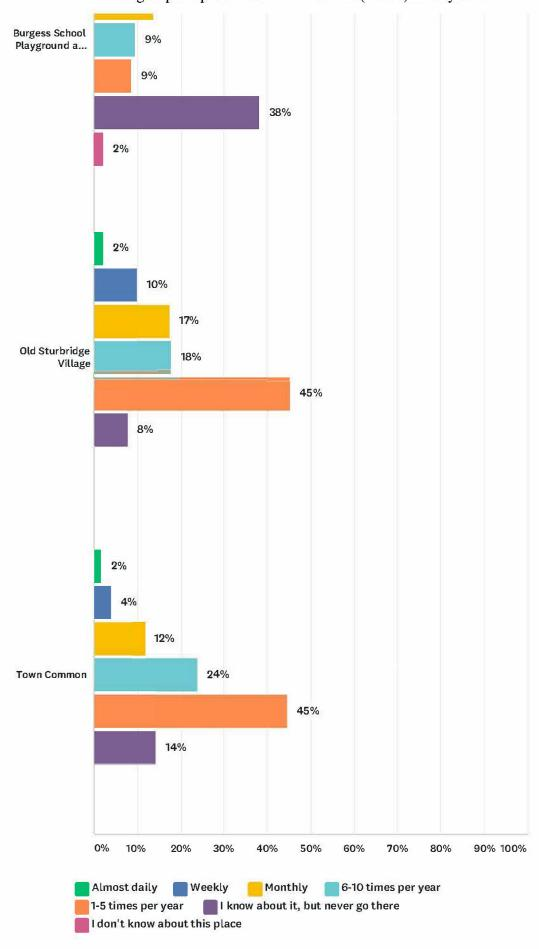






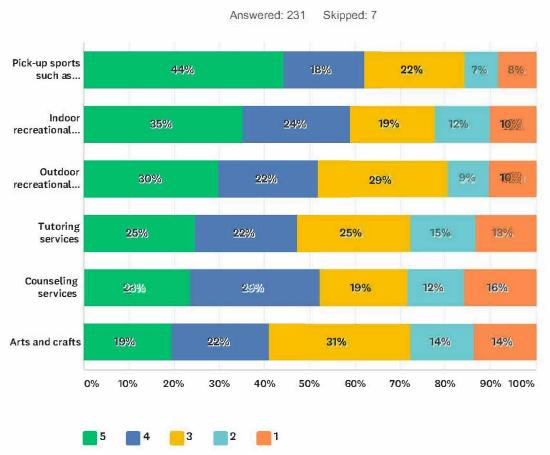






| | ALMOST DAILY | WEEKLY | MONTHLY | 6-10 TIMES PER YEAR | 1-5 TIMES PER YEAR | I KNOW ABOUT IT, BUT NEVER GO THERE | I DON'T KNOW ABOUT THIS PLACE | TOTAL | WEIGHTED AVERAGE |
|--|-----------------|-----------|-----------|------------------------------|-----------------------------|--|---|-------|---------------------|
| Shepard Parcel | 0% | 0% | 0% | 2% | 10% | 27% | 60% | 004 | 0.44 |
| | 0 | 1 | 1 | 4 | 24 | 63 | 141 | 234 | 6.44 |
| Plimpton Forest | 0% 0 | 0% 0 | 1% 2 | 3% 7 | 11% 25 | 32% 76 | 53% 124 | 234 | 6.34 |
| River lands | 0% 1 | 5% 11 | 3% 7 | 7% 16 | 19% 44 | 23% 54 | 42% 97 | 230 | 5.79 |
| Hobbs Brook Conservation Land | 0% 1 | 2% 4 | 3% 6 | 3% 6 | 15% 36 | 38% 88 | 40% 93 | 234 | 6.03 |
| Tantiusques Leadmine Reservation | 1% 2 | 2% 4 | 1% 3 | 5% 12 | 19% 44 | 35% 81 | 37% 87 | 233 | 5.93 |
| Opacum Woods | 0% 0 | 3% 6 | 2% 4 | 5% 11 | 15% 34 | 39% 89 | 38% 87 | 231 | 5.98 |
| Heins Farm | 2% 5 | 6% 15 | 6% 13 | 11% 25 | 25% 58 | 22% 52 | 28% 66 | 234 | 5.29 |
| Long Pond | 1% 3 | 1% 3 | 3% 7 | 7% 17 | 17% 40 | 45% 104 | 24% 56 | 230 | 5.71 |
| Leadmine Mountain | 3% 8 | 7% 17 | 7% 16 | 12% 28 | 24% 57 | 24% 55 | 22% 52 | 233 | 5.07 |
| Turner's Club Field | 0% 0 | 1% 3 | 3% 6 | 4% 10 | 15% 34 | 55% 127 | 22% 52 | 232 | 5.86 |
| Sturbridge Recreation Area | 1% 2 | 3% 7 | 10% 23 | 12% 29 | 24% 55 | 33% 77 | 17% 40 | 233 | 5.23 |
| Walker Pond | 3% 8 | 4% 9 | 3% 8 | 6% 15 | 16% 37 | 50% 117 | 17% 40 | 234 | 5.46 |
| East Brimfield Reservoir | 1% 3 | 1% 3 | 4% 9 | 4% 10 | 24% 55 | 48% 111 | 17% 40 | 231 | 5.61 |
| Town Barn Athletic Fields | 1% 2 | 5% 12 | 6% 14 | 17% 39 | 10% 23 | 46% 106 | 16% 36 | 232 | 5.29 |
| Big Alum Pond | 3% 8 | 1% 2 | 2% 4 | 7% 17 | 16% 38 | 57% 133 | 14% 32 | 234 | 5.57 |
| Westville Recreation Area | 3% 7 | 10% 23 | 14% 32 | 19% 44 | 28% 66 | 21% 50 | 5% 12 | 234 | 4.44 |
| Wells State Park | 3% 6 | 5% 12 | 11% 26 | 13% 31 | 30% 71 | 34% 80 | 3% 7 | 233 | 4.79 |
| Burgess School Playground and fields | 11% 26 | 17% 40 | 14% 32 | 9% 22 | 9% 20 | 38% 89 | 2% 5 | 234 | 4.10 |
| Old Sturbridge Village | 2% 5 | 10% 23 | 17% 41 | 18% 42 | 45% 106 | 8% 18 | 0% | 235 | 4.17 |
| Town Common | 2% 4 | 4% 9 | 12% 27 | 24% 55 | 45% 103 | 14% 33 | 0% 0 | 231 | 4.48 |

Q6 If the town were to pursue a Youth Center, what types of activities would you like to see there? Rank the following activities/services in order of importance. (5 = Most Needed, 3 = Neutral, 1 = Least Needed)



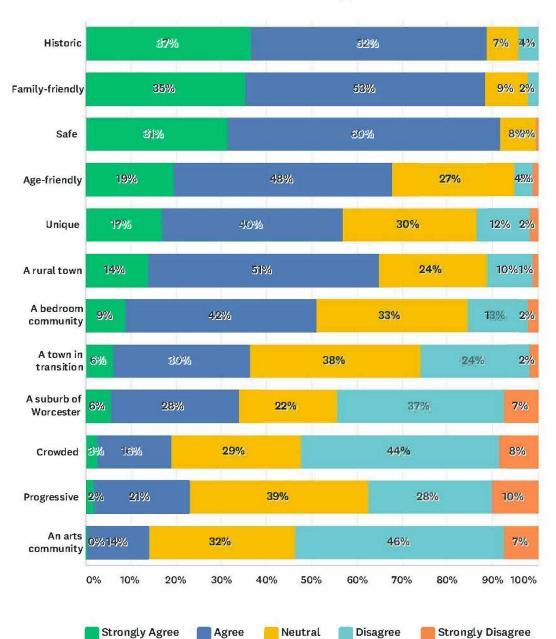
| | 5 | 4 | 3 | 2 | 1 | TOTAL | WEIGHTED AVERAGE |
|---|-----|-----|-----|-----|-----|-------|---------------------|
| Pick-up sports such as basketball, soccer, or softball | 44% | 18% | 22% | 7% | 8% | | |
| | 101 | 41 | 51 | 17 | 19 | 229 | 2.18 |
| Indoor recreational such as wellness facilities, swimming pool, or "how | 35% | 24% | 19% | 12% | 10% | | |
| to" classes | 80 | 54 | 43 | 28 | 23 | 228 | 2.39 |
| Outdoor recreational such as kayaking, cycling, or disc golf | 30% | 22% | 29% | 9% | 10% | | |
| | 67 | 50 | 65 | 21 | 23 | 226 | 2.48 |
| Tutoring services | 25% | 22% | 25% | 15% | 13% | | |
| | 56 | 51 | 57 | 33 | 30 | 227 | 2.69 |
| Counseling services | 23% | 29% | 19% | 12% | 16% | | |
| * | 53 | 65 | 44 | 28 | 36 | 226 | 2.69 |
| Arts and crafts | 19% | 22% | 31% | 14% | 14% | | |
| | 44 | 49 | 71 | 32 | 31 | 227 | 2.81 |

| # | COMMENTS | DATE |
|---|---|--------------------|
| 1 | I would prefer a town pool open to all ages not just youth in the recreation area | 3/30/2018 1:31 PM |
| 2 | I do not believe a Youth Center is needed. | 3/30/2018 12:06 PM |
| 3 | Mountain bike trail system!! | 3/29/2018 6:53 PM |

| 4 | We can't afford more taxes | 3/21/2018 11:35 AM |
|----|---|--------------------|
| 5 | Need dog park | 3/20/2018 5:46 PM |
| 6 | Off leash dog park | 3/19/2018 9:45 PM |
| 7 | We need a rec center for community gatherings, groups, and meetings. | 3/19/2018 5:45 PM |
| 8 | Sports fields | 3/19/2018 3:16 PM |
| 9 | Sturbridge should have a splash pad. | 3/18/2018 10:46 AM |
| 10 | We need a good playground that is available to the public during the school day. Cedar lake playground isn't great for toddlers. Also somewhere inside to go for activities in the winter. | 3/14/2018 1:06 PM |
| 11 | Great survey | 3/11/2018 1:02 PM |
| 12 | Love this idea | 3/10/2018 6:20 PM |
| 13 | Skateboarding | 3/9/2018 8:12 PM |
| 14 | And a new "community center" facility for all ages. | 3/9/2018 5:18 PM |
| 15 | Indoor ice rink for the ample hockey interest | 3/9/2018 5:16 PM |
| 16 | There already is a youth center, it's called a school. | 3/9/2018 4:18 PM |
| 17 | In favor of any/all of these options, but not in an age bracket to know what is really most needed, etc | 3/9/2018 4:05 PM |
| 18 | Great idea! Nothing for kids to do in town other than organized sports and there's not enough room for that! | 3/9/2018 2:17 PM |
| 19 | We need to buy the mill in Fiskdale for things like this as well as a Maker Space, a satellite location for the library, a trolley station (public transportation), a dog park, & connecting to the trails from that mill! Dena | 3/9/2018 2:13 PM |

Q7 How would you describe the Town of Sturbridge? (Check one box per row)

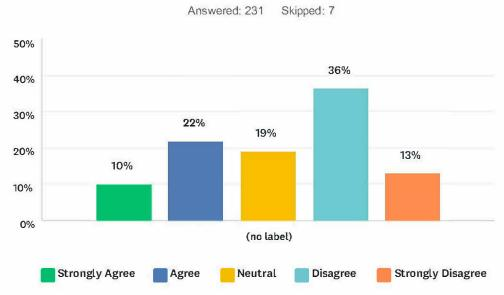




| | STRONGLY AGREE | AGREE | NEUTRAL | DISAGREE | STRONGLY DISAGREE | TOTAL | WEIGHTED AVERAGE |
|-----------------|-------------------|------------|----------|----------|----------------------|-------|---------------------|
| Historic | 37% 85 | 52% 121 | 7% 16 | 4% 10 | 0% 0 | 232 | 1.79 |
| Family-friendly | 35% 82 | 53% 123 | 9% 22 | 2% 5 | 0% 0 | 232 | 1.78 |
| Safe | 31% 72 | 60% 139 | 8% 18 | 0% 0 | 0% 1 | 230 | 1.78 |

| Age-friendly | 19% | 48% | 27% | 4% | 1% | | |
|----------------------|-----|-----|-----|-----|-----|-----|------|
| | 45 | 112 | 63 | 9 | 3 | 232 | 2.19 |
| Unique | 17% | 40% | 30% | 12% | 2% | | |
| | 39 | 93 | 69 | 27 | 4 | 232 | 2.41 |
| A rural town | 14% | 51% | 24% | 10% | 1% | | |
| | 32 | 118 | 55 | 23 | 3 | 231 | 2.34 |
| A bedroom | 9% | 42% | 33% | 13% | 2% | | |
| community | 20 | 96 | 76 | 30 | 5 | 227 | 2.58 |
| A town in transition | 6% | 30% | 38% | 24% | 2% | | |
| | 14 | 70 | 87 | 56 | 4 | 231 | 2.85 |
| A suburb of | 6% | 28% | 22% | 37% | 7% | | |
| Worcester | 13 | 65 | 50 | 85 | 17 | 230 | 3.12 |
| Crowded | 3% | 16% | 29% | 44% | 8% | | |
| | 6 | 37 | 65 | 100 | 19 | 227 | 3.39 |
| Progressive | 2% | 21% | 39% | 28% | 10% | | |
| | 4 | 49 | 90 | 63 | 23 | 229 | 3.23 |
| An arts community | 0% | 14% | 32% | 46% | 7% | | |
| | 1 | 31 | 74 | 106 | 17 | 229 | 3.47 |

Q8 To what extent do you agree or disagree with the following statement? The Town of Sturbridge is adequately served by current Open Space and Recreational Facilities such as Town Common, hiking trails, athletic fields, playgrounds, indoor and outdoor swimming, etc.

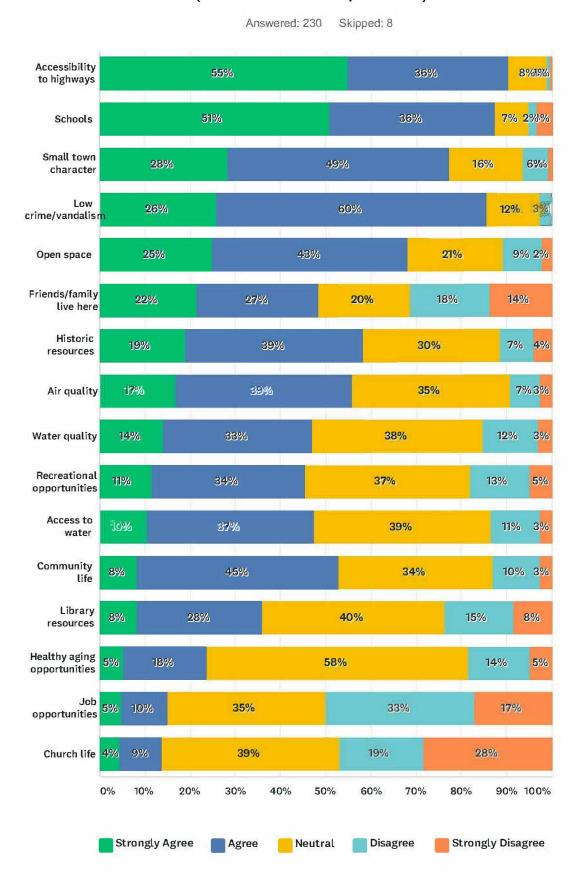


| | STRONGLY AGREE | AGREE | NEUTRAL | DISAGREE | STRONGLY DISAGREE | TOTAL | WEIGHTED AVERAGE | |
|--------|----------------|-------|---------|----------|-------------------|-------|---------------------|------|
| (no | 10% | 22% | 19% | 36% | 13% | | | |
| label) | 23 | 50 | 44 | 84 | 30 | 231 | | 3.21 |

| # | OTHER (PLEASE SPECIFY) | DATE |
|----|---|-------------------|
| 1 | Need Ball Fields | 4/2/2018 3:40 PM |
| 2 | We need more athletic fields so families aren't traveling 30 minutes or more for each sports practice. We also need more contiguous bike trails. | 3/30/2018 3:27 PM |
| 3 | We need more fields and trails. | 3/30/2018 3:25 PM |
| 4 | I would love to have an outside town pool open to all ages | 3/30/2018 1:36 PM |
| 5 | Need athletic fields | 3/30/2018 1:13 PM |
| 6 | Need more recreational facilities | 3/29/2018 9:38 AM |
| 7 | I beleive there should be trash receptacles and porta potties at trail heads and boat ramps. There should be an active invasive species removal plan. | 3/25/2018 3:42 PM |
| 8 | Hiking trails have full parking lots on the weekends | 3/25/2018 8:37 AM |
| 9 | Sidewalk and/or bike path access to open space is lacking | 3/24/2018 1:48 PM |
| 10 | In addition to or before adding additional open space I feel we could benefit from additional use and growth in existing spaces | 3/22/2018 9:24 PM |
| 11 | This statement lumps too many diverse facilities together. | 3/22/2018 3:11 PM |
| 12 | Would like to see a playground that is not at a school for children to use during school hours. | 3/20/2018 5:33 PM |
| 13 | might agree more if there was better / more easily accessible (easy to find) information about the currently available open spaces and rec facilities - town website needs serious updating, very cumbersome to use and search for / find things. | 3/20/2018 1:59 PM |
| 14 | We need more marketing around or spaces. We don't need more athletic fields. | 3/19/2018 5:47 PM |

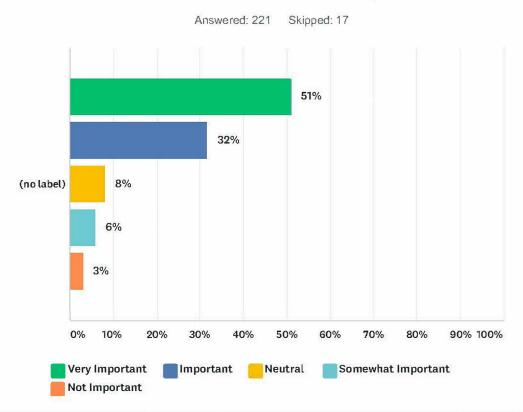
| 15 | Need sports fields | 3/19/2018 3:19 PM |
|----|--|--------------------|
| 16 | Need to capitalize on otehr open space taken off the tax rolls | 3/19/2018 1:42 PM |
| 17 | Would love to see a bike trail and better maintenance of existing facilities but plenty of existing open space | 3/18/2018 10:48 AM |
| 18 | We have a few nice places, more is always better. | 3/16/2018 2:13 PM |
| 19 | We desperately need a place for families to swim in the summer with clear, safe waters | 3/15/2018 1:30 PM |
| 20 | Fields, fields! | 3/14/2018 9:20 AM |
| 21 | we need a dog park | 3/13/2018 1:37 PM |
| 22 | Needs a dog park | 3/13/2018 11:16 AM |
| 23 | While I feel we are fortunate to have a good amount of Open Space, there are some key parcels I hope the town is able to someday acquire. | 3/11/2018 10:07 AM |
| 24 | We are an embarrassment when it comes to providing adequate sports fields(most specifically soccerTRY fields). Shame on you | 3/10/2018 8:51 PM |
| 25 | Indoor swimming?? | 3/9/2018 5:21 PM |
| 26 | I think there are a lot of trails, but most people don't know where they are. I think there is a lack of facilities for kids in this town. For instance, there are many hockey playing kids here, but no where to play. Maybe a skating trail on the lakes in winter. Room to ride bikes without having to drive to get to those trails. | 3/9/2018 2:22 PM |
| 27 | Need a dog park | 3/9/2018 2:07 PM |

Q9 If you live in Sturbridge, check all the reasons you choose to live here (check one box per row).



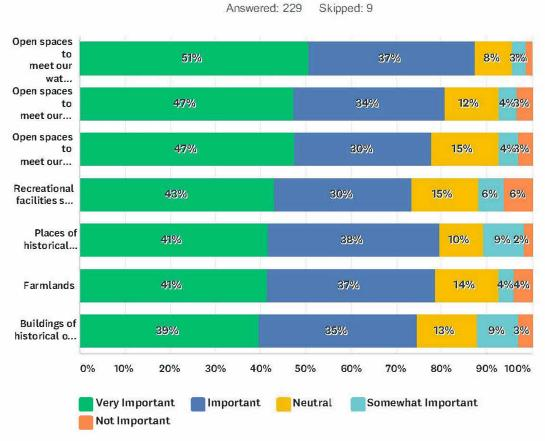
| | STRONGLY AGREE | AGREE | NEUTRAL | DISAGREE | STRONGLY DISAGREE | TOTAL | WEIGHTED AVERAGE |
|--------------------------|-------------------|-------|---------|----------|----------------------|-------|---------------------|
| Accessibility to | 55% | 36% | 8% | 1% | 0% | | |
| highways | 126 | 82 | 19 | 2 | 1 | 230 | 1.57 |
| Schools | 51% | 36% | 7% | 2% | 4% | | |
| | 116 | 83 | 17 | 4 | 8 | 228 | 1.71 |
| Small town character | 28% | 49% | 16% | 6% | 1% | | |
| | 65 | 113 | 37 | 13 | 2 | 230 | 2.02 |
| Low crime/vandalism | 26% | 60% | 12% | 3% | 0% | | |
| | 59 | 137 | 27 | 6 | 0 | 229 | 1.91 |
| Open space | 25% | 43% | 21% | 9% | 2% | | |
| | 57 | 99 | 48 | 20 | 5 | 229 | 2.20 |
| Friends/family live here | 22% | 27% | 20% | 18% | 14% | | |
| • | 49 | 61 | 46 | 40 | 31 | 227 | 2.75 |
| Historic resources | 19% | 39% | 30% | 7% | 4% | | |
| | 43 | 89 | 69 | 17 | 9 | 227 | 2.38 |
| Air quality | 17% | 39% | 35% | 7% | 3% | | |
| . , | 38 | 90 | 80 | 15 | 6 | 229 | 2.39 |
| Water quality | 14% | 33% | 38% | 12% | 3% | | |
| | 32 | 75 | 86 | 28 | 7 | 228 | 2.57 |
| Recreational | 11% | 34% | 37% | 13% | 5% | | |
| opportunities | 26 | 77 | 83 | 30 | 11 | 227 | 2.66 |
| Access to water | 10% | 37% | 39% | 11% | 3% | | |
| | 24 | 85 | 90 | 25 | 6 | 230 | 2.58 |
| Community life | 8% | 45% | 34% | 10% | 3% | | |
| | 19 | 102 | 78 | 24 | 6 | 229 | 2.55 |
| Library resources | 8% | 28% | 40% | 15% | 8% | | |
| | 19 | 63 | 92 | 35 | 19 | 228 | 2.88 |
| Healthy aging | 5% | 18% | 58% | 14% | 5% | | |
| opportunities | 12 | 42 | 132 | 31 | 11 | 228 | 2.94 |
| Job opportunities | 5% | 10% | 35% | 33% | 17% | | |
| | 11 | 23 | 80 | 75 | 39 | 228 | 3.47 |
| Church life | 4% | 9% | 39% | 19% | 28% | | |
| | 10 | 21 | 89 | 42 | 64 | 226 | 3.57 |

Q10 Please rate the importance or need to preserve open space and natural areas in Sturbridge.



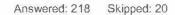
| | VERY IMPORTANT | IMPORTANT | NEUTRAL | SOMEWHAT IMPORTANT | NOT IMPORTANT | TOTAL | WEIGHTED AVERAGE |
|--------|-------------------|-----------|---------|-----------------------|------------------|-------|---------------------|
| (no | 51% | 32% | 8% | 6% | 3% | | |
| label) | 113 | 70 | 18 | 13 | 7 | 221 | 1.78 |

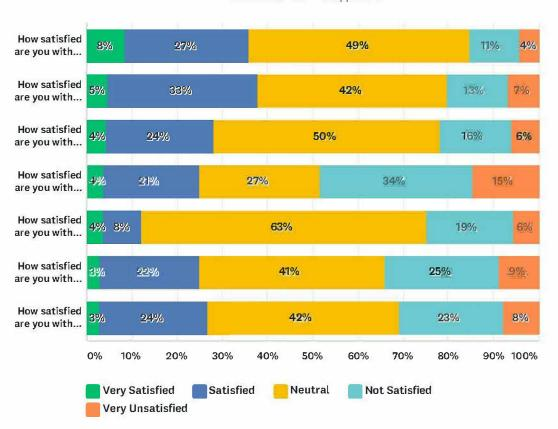
Q11 How important is it to you to preserve and maintain the following in Sturbridge? (Check one box per row.)



| | VERY IMPORTANT | IMPORTANT | NEUTRAL | SOMEWHAT IMPORTANT | NOT IMPORTANT | TOTAL |
|---|-------------------|-----------|---------|--------------------|------------------|-------|
| Open spaces to meet our water and conservation | 51% | 37% | 8% | 3% | 1% | |
| needs | 116 | 84 | 19 | 7 | 3 | 229 |
| Open spaces to meet our recreational needs | 47% | 34% | 12% | 4% | 3% | |
| | 108 | 77 | 27 | 9 | 8 | 229 |
| Open spaces to meet our aesthetic, scenic, or | 47% | 30% | 15% | 4% | 3% | |
| passive recreation needs (forests, trails, etc.) | 108 | 69 | 34 | 10 | 7 | 228 |
| Recreational facilities such as Town Barn | 43% | 30% | 15% | 6% | 6% | |
| Athletic Fields | 98 | 69 | 34 | 13 | 14 | 228 |
| Places of historical value | 41% | 38% | 10% | 9% | 2% | |
| | 95 | 87 | 22 | 21 | 4 | 229 |
| Farmlands | 41% | 37% | 14% | 4% | 4% | |
| | 94 | 84 | 32 | 8 | 9 | 227 |
| Buildings of historical or architectural interest | 39% | 35% | 13% | 9% | 3% | |
| | 90 | 80 | 30 | 21 | 7 | 228 |

Q12 Regarding parks and recreation spaces and facilities in Sturbridge:

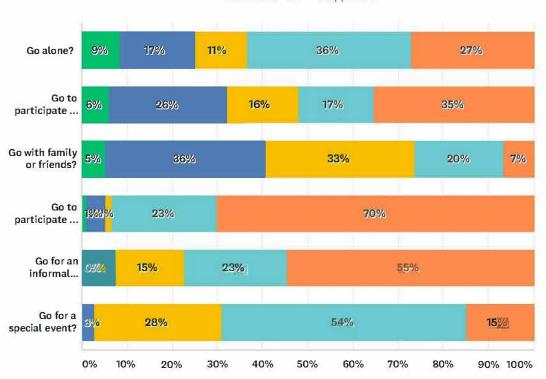




| | VERY SATISFIED | SATISFIED | NEUTRAL | NOT SATISFIED | VERY UNSATISFIED | TOTAL | WEIGHTED AVERAGE |
|---|-------------------|-----------|---------|------------------|---------------------|-------|---------------------|
| How satisfied are you with | 8% | 27% | 49% | 11% | 4% | | |
| organized youth sports programs? | 18 | 59 | 105 | 24 | 9 | 215 | 2.75 |
| How satisfied are you with the | 5% | 33% | 42% | 13% | 7% | | |
| general conditions of these facilities? | 10 | 72 | 91 | 29 | 15 | 217 | 2.85 |
| How satisfied are you with the | 4% | 24% | 50% | 16% | 6% | | |
| places for individuals ages 50+ to play and recreate in Town? | 9 | 51 | 108 | 34 | 13 | 215 | 2.96 |
| How satisfied are you with the | 4% | 21% | 27% | 34% | 15% | | |
| places for individuals under the age of 18 to play in Town? | 8 | 46 | 58 | 73 | 32 | 217 | 3.35 |
| How satisfied are you with | 4% | 8% | 63% | 19% | 6% | | |
| organized adult sports programs? | 8 | 18 | 136 | 42 | 12 | 216 | 3.15 |
| How satisfied are you with the | 3% | 22% | 41% | 25% | 9% | | |
| places for individuals from ages 18 to 34 to play and recreate in Town? | 6 | 48 | 89 | 55 | 19 | 217 | 3.15 |
| How satisfied are you with the | 3% | 24% | 42% | 23% | 8% | | |
| places for individuals from ages 35 to 49 to play and recreate in Town? | 6 | 52 | 92 | 50 | 17 | 217 | 3.09 |

Q13 When you go to a recreational facility do you typically...





Monthly

Daily

Weekly

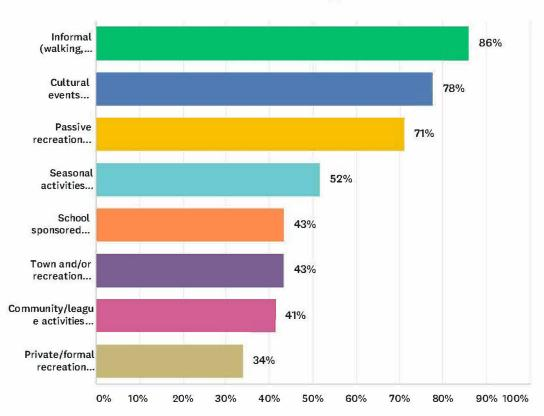
| | DAILY | WEEKLY | MONTHLY | RARELY | NEVER | TOTAL |
|---|-------|--------|---------|--------|-------|-------|
| Go alone? | 9% | 17% | 11% | 36% | 27% | |
| | 18 | 35 | 24 | 77 | 57 | 211 |
| Go to participate in or watch a youth sports league? | 6% | 26% | 16% | 17% | 35% | |
| | 13 | 56 | 34 | 36 | 76 | 215 |
| Go with family or friends? | 5% | 36% | 33% | 20% | 7% | |
| | 11 | 76 | 70 | 42 | 14 | 213 |
| Go to participate in or watch an adult sports league? | 1% | 4% | 1% | 23% | 70% | |
| | 2 | 9 | 3 | 50 | 150 | 214 |
| Go for an informal playgroup or pick up game? | 0% | 7% | 15% | 23% | 55% | |
| | 1 | 15 | 33 | 49 | 118 | 216 |
| Go for a special event? | 0% | 3% | 28% | 54% | 15% | |
| | 0 | 6 | 60 | 116 | 32 | 214 |

Rarely

Never

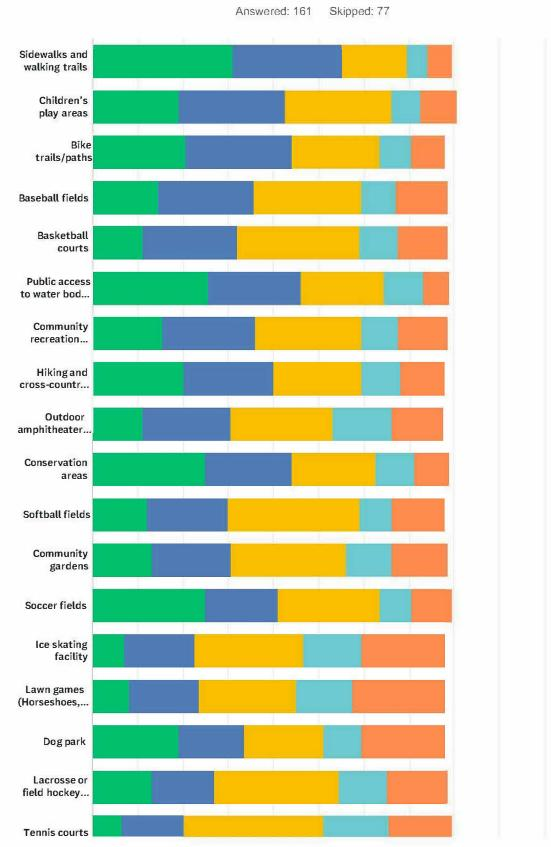
Q14 What types of activities do you or members of your household participate in? (Check all that apply)



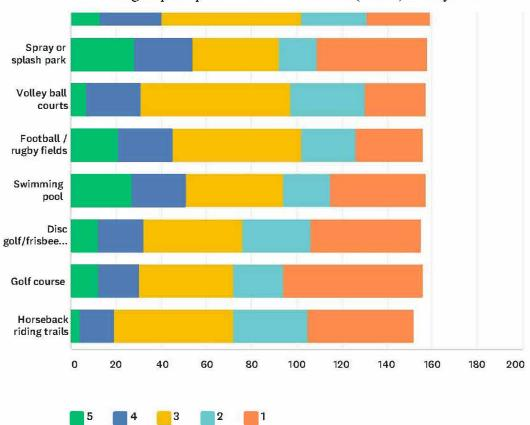


| ANSWER CHOICES | RESPO | NSES |
|--|-------|------|
| Informal (walking, hiking, skateboarding, running, cycling, etc.) | 86% | 185 |
| Cultural events (concerts and activities on the Common, festivals, 5k or half-marathon races) | 78% | 167 |
| Passive recreation (appreciating nature, photography, bird watching, picnicking, reading/relaxing, etc.) | 71% | 153 |
| Seasonal activities (snowshoeing, cross-country skiing, etc.) | 52% | 111 |
| School sponsored activities/ team sports | 43% | 93 |
| Town and/or recreation commission sponsored activities | 43% | 93 |
| Community/league activities (little league baseball, youth soccer leagues) | 41% | 89 |
| Private/formal recreation (dance, karate, etc.) | 34% | 73 |
| Total Respondents: 215 | | |

Q15 Rank the following recreational facilities based on their level of importance and need in the town (5 = Most Needed, 3 = Unsure, and 1 = Least Needed).



Sturbridge Open Space and Recreation Plan (OSRP) Survey 2018

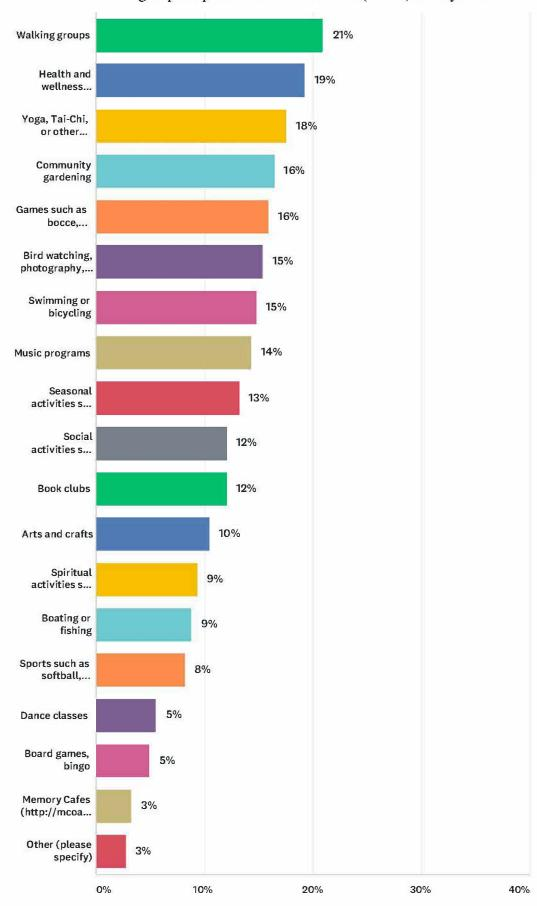


| | 5 | 4 | 3 | 2 | 1 | TOTAL RESPONDENTS |
|---|--------------|--------------|--------------|--------------|--------------|----------------------|
| Sidewalks and walking trails | 39.24% 62 | 30.38% 48 | 18.35% 29 | 5.70% 9 | 6.96% 11 | 158 |
| Children's play areas | 23.90% 38 | 29.56% 47 | 29.56% 47 | 8.18% 13 | 10.06% 16 | 159 |
| Bike trails/paths | 26.28% 41 | 30.13% 47 | 25.00% 39 | 8.97% 14 | 9.62% 15 | 156 |
| Baseball fields | 18.59% 29 | 26.92% 42 | 30.77% 48 | 9.62% 15 | 14.74% 23 | 156 |
| Basketball courts | 14.01% 22 | 26.75% 42 | 34.39% 54 | 10.83% 17 | 14.01% 22 | 157 |
| Public access to water bodies for swimming, boating, or fishing | 32.48% 51 | 26.11% 41 | 23.57% 37 | 10.83% 17 | 7.64% 12 | 157 |
| Community recreation center/building | 19.87% 31 | 26.28% 41 | 30.13% 47 | 10.26% 16 | 14.10% 22 | 156 |
| Hiking and cross-country skiing trails | 25.64% 40 | 25.64% 40 | 25.00% 39 | 10.90% 17 | 12.82% 20 | 156 |
| Outdoor amphitheater or performance space | 14.19% 22 | 25.16% 39 | 29.03% 45 | 16.77% 26 | 14.84% 23 | 155 |
| Conservation areas | 31.85% 50 | 24.20% 38 | 23.57% 37 | 10.83% 17 | 10.19% 16 | 157 |
| Softball fields | 15.38% 24 | 23.08% 36 | 37.18% 58 | 8.97% 14 | 15.38% 24 | 156 |
| Community gardens | 16.67% 26 | 22.44% 35 | 32.69% 51 | 12.82% 20 | 16.03% 25 | 156 |

| Soccer fields | 31.65% | 20.25% | 28.48% | 8.86% | 11.39% | 450 |
|--|--------|--------|--------|--------|--------|-----|
| | 50 | 32 | 45 | 14 | 18 | 158 |
| Ice skating facility | 8.97% | 19.87% | 30.77% | 16.67% | 23.72% | |
| roc skaling facility | 14 | 31 | 48 | 26 | 37 | 156 |
| Lawn games (Horseshoes, shuffleboard, bocce, etc.) | 10.26% | 19.87% | 27.56% | 16.03% | 26.28% | |
| , g,,,,,,,,,,,, | 16 | 31 | 43 | 25 | 41 | 156 |
| Dog park | 24.36% | 18.59% | 22.44% | 10.90% | 23.72% | |
| Dog pain | 38 | 29 | 35 | 17 | 37 | 156 |
| Lacrosse or field hockey fields | 16.56% | 17.83% | 35.03% | 13.38% | 17.20% | |
| 2 00,000 2 0, 10 0,0 110,000 | 26 | 28 | 55 | 21 | 27 | 157 |
| Tennis courts | 8.28% | 17.20% | 39.49% | 18.47% | 17.83% | |
| Termino courto | 13 | 27 | 62 | 29 | 28 | 157 |
| Spray or splash park | 17.95% | 16.67% | 24.36% | 10.90% | 31.41% | |
| Opray of Spiasti park | 28 | 26 | 38 | 17 | 49 | 156 |
| Volley ball courts | 4.49% | 15.38% | 42.31% | 21.15% | 17.31% | |
| volley bull doubte | 7 | 24 | 66 | 33 | 27 | 156 |
| Football / rugby fields | 13.46% | 15.38% | 36.54% | 15.38% | 19.23% | |
| Toolball / Tagby Holdo | 21 | 24 | 57 | 24 | 30 | 156 |
| Swimming pool | 17.31% | 15.38% | 27.56% | 13.46% | 26.92% | |
| GWIIIIIIII POOI | 27 | 24 | 43 | 21 | 42 | 156 |
| Disc golf/frisbee golf | 7.74% | 12.90% | 28.39% | 19.35% | 31.61% | |
| Died geniniebee geni | 12 | 20 | 44 | 30 | 49 | 155 |
| Golf course | 7.74% | 11.61% | 27.10% | 14.19% | 40.00% | |
| Con Course | 12 | 18 | 42 | 22 | 62 | 158 |
| Horseback riding trails | 2.65% | 9.93% | 35.10% | 21.85% | 31.13% | |
| Horocodok hallig trails | 4 | 15 | 53 | 33 | 47 | 15 |

Q16 If you are a resident over the age of 50, what types of recreational activities would you like to see more easily available in town? (Check all that apply)

Answered: 182 Skipped: 56

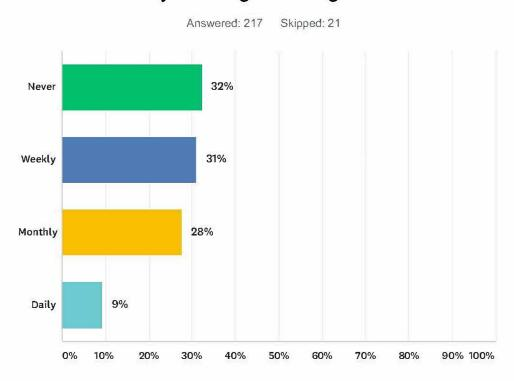


ANSWER CHOICES RESPONSES

| Walking groups | 21% | 38 |
|---|-----|----|
| Health and wellness programs (cooking classes, healthy aging resources) | 19% | 35 |
| Yoga, Tai-Chi, or other fitness classes | 18% | 32 |
| Community gardening | 16% | 30 |
| Games such as bocce, pickleball, horseshoes, or badminton | 16% | 29 |
| Bird watching, photography, or appreciating nature | 15% | 28 |
| Swimming or bicycling | 15% | 27 |
| Music programs | 14% | 26 |
| Seasonal activities such as skiing or snowshoeing | 13% | 24 |
| Social activities such as pot-luck dinners | 12% | 22 |
| Book clubs | 12% | 22 |
| Arts and crafts | 10% | 19 |
| Spiritual activities such as meditation | 9% | 17 |
| Boating or fishing | 9% | 16 |
| Sports such as softball, tennis, or golf | 8% | 15 |
| Dance classes | 5% | 10 |
| Board games, bingo | 5% | 9 |
| Memory Cafes (http://mcoaonline.com/2017/06/29/starting-memory-cafe/) | 3% | 6 |
| Other (please specify) | 3% | 5 |
| Total Respondents: 182 | | |

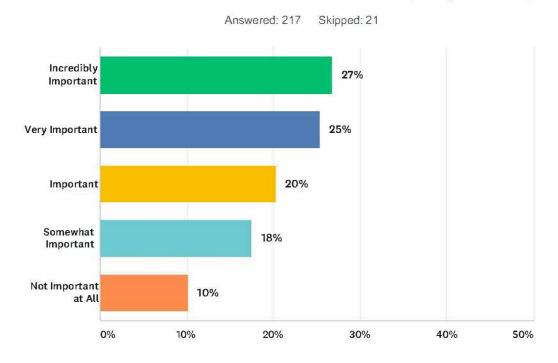
| # | OTHER (PLEASE SPECIFY) | DATE |
|---|---|--------------------|
| 1 | Group sewing/quilting/knitting | 3/30/2018 1:46 PM |
| 2 | Public Access to waterbodies for swimming | 3/28/2018 1:25 PM |
| 3 | outdoor swimming for adults | 3/26/2018 5:55 PM |
| 4 | NA | 3/19/2018 3:25 PM |
| 5 | dog park | 3/18/2018 10:19 PM |

Q17 How often do you travel to Sturbridge's open spaces or recreational facilities by walking or biking in season?



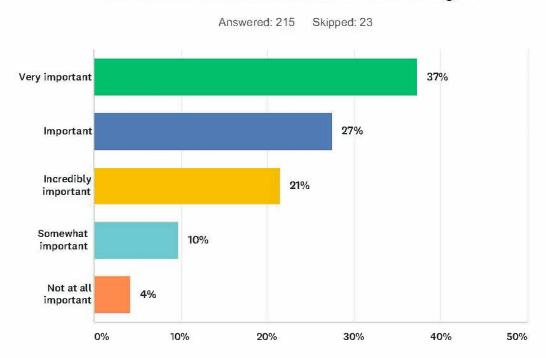
| ANSWER CHOICES | RESPONSES | |
|----------------|-----------|-----|
| Never | 32% | 70 |
| Weekly | 31% | 67 |
| Monthly | 28% | 60 |
| Daily | 9% | 20 |
| TOTAL | | 217 |

Q18 How important is it to be able to access the previously listed open space and recreational destinations in Sturbridge by walking or biking?



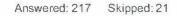
| ANSWER CHOICES | RESPONSES | |
|----------------------|-----------|-----|
| Incredibly Important | 27% | 58 |
| Very Important | 25% | 55 |
| Important | 20% | 44 |
| Somewhat Important | 18% | 38 |
| Not Important at All | 10% | 22 |
| TOTAL | | 217 |

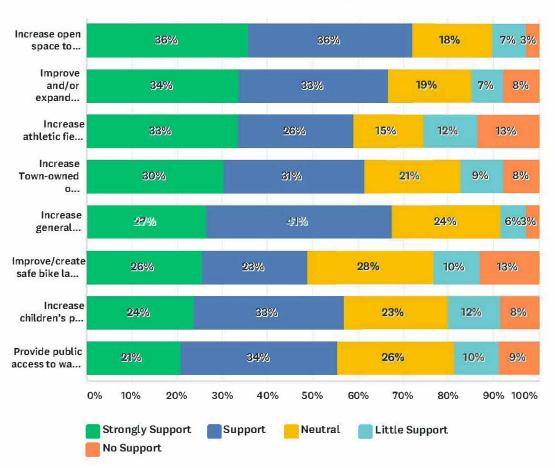
Q19 How important is the availability of designated parking areas in your decision to utilize the previously listed open space and recreational destinations in Sturbridge?



| ANSWER CHOICES | RESPONSES | |
|----------------------|-----------|-----|
| Very important | 37% | 80 |
| Important | 27% | 59 |
| Incredibly important | 21% | 46 |
| Somewhat important | 10% | 21 |
| Not at all important | 4% | 9 |
| TOTAL | | 215 |

Q20 Please indicate your support for TOWN FUNDING for the following objectives (check one box per row).





| | STRONGLY SUPPORT | SUPPORT | NEUTRAL | LITTLE SUPPORT | NO SUPPORT | TOTAL | WEIGHTED AVERAGE |
|---|---------------------|---------|---------|-------------------|---------------|-------|---------------------|
| Increase open space to protect Town | 36% | 36% | 18% | 7% | 3% | | |
| water resources, including groundwater protection | 77 | 78 | 38 | 16 | 6 | 215 | 2.05 |
| Improve and/or expand sidewalks in | 34% | 33% | 19% | 7% | 8% | | |
| Town | 73 | 71 | 40 | 15 | 17 | 216 | 2.22 |
| Increase athletic field facilities | 33% | 26% | 15% | 12% | 13% | | |
| | 72 | 55 | 33 | 26 | 29 | 215 | 2.47 |
| Increase Town-owned open space | 30% | 31% | 21% | 9% | 8% | | |
| throughout Town | 65 | 67 | 46 | 20 | 17 | 215 | 2.33 |
| Increase general maintenance of | 27% | 41% | 24% | 6% | 3% | | |
| existing grounds, buildings, and landscape | 57 | 88 | 52 | 12 | 6 | 215 | 2.17 |
| Improve/create safe bike lanes on | 26% | 23% | 28% | 10% | 13% | | |
| existing roads | 55 | 50 | 60 | 22 | 28 | 215 | 2.62 |
| Increase children's play equipment | 24% | 33% | 23% | 12% | 8% | | |
| (swings, climbing) | 51 | 71 | 50 | 25 | 18 | 215 | 2.48 |
| Provide public access to water | 21% | 34% | 26% | 10% | 9% | | |
| resources in Town | 45 | 74 | 56 | 21 | 19 | 215 | 2.51 |

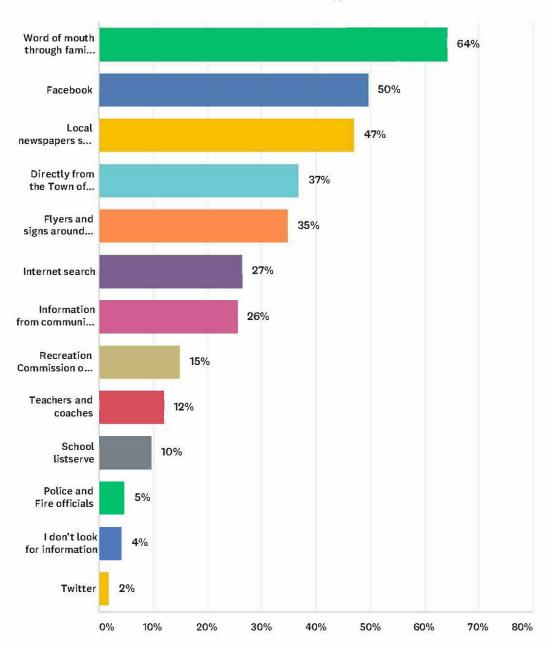
Q21 If none of the above, what should the Town's objective be?

Answered: 18 Skipped: 220

| # | RESPONSES | DATE |
|----|---|--------------------|
| 1 | Open space to provide clean Air | 3/28/2018 1:30 PM |
| 2 | Decreasing taxes on residents. Pay off loans. | 3/26/2018 9:08 PM |
| 3 | I would like it see a public Disc Golf course built. It's a very inexpensive and fun hobby for both kids and adults. Sturbridge has great land for it. | 3/24/2018 8:46 AM |
| 4 | We need to be more live. Town seems dead towards the late evening. Needs to be attractive for young adults. | 3/23/2018 5:13 PM |
| 5 | We need a dog park. | 3/21/2018 3:50 PM |
| 6 | This survey has on place for once a year | 3/21/2018 11:48 AM |
| 7 | Dog park | 3/20/2018 6:00 PM |
| 8 | Not to become generic. We can get generic anywhere. | 3/20/2018 2:54 PM |
| 9 | An off leash dog park in town. | 3/19/2018 9:51 PM |
| 10 | We don't need more athletic fields. We need more opportunities for kids to see diversity, not a chance for the one-track-mind over-zealous sports parents to destroy our town. | 3/19/2018 5:56 PM |
| 11 | NA | 3/19/2018 3:29 PM |
| 12 | Outdoor swimming pool for town, recreation center with splash pad, picnic tables, yard games. Holiday events | 3/14/2018 5:12 PM |
| 13 | Separate bike trails not along roads | 3/14/2018 11:15 AM |
| 14 | Dog park | 3/13/2018 11:23 AM |
| 15 | There isn't a single recreation field for soccer, football, field hockey or any other sport that is played on a field in this town | 3/11/2018 7:16 AM |
| 16 | Anything for positive and healthy youth activity! | 3/10/2018 8:26 PM |
| 17 | Improve the look of Main St by burying the power lines and eliminating all the poles in the middle of sidewalks. Enforce good landscaping in front of businesses (especially the Chinese restaurant) | 3/9/2018 5:27 PM |
| 18 | Beautify the town. The town is not a place where you'd drive through and say, "wow, what a beautiful little town". We lack in aesthetics. Southbridge down down is more beautify simply because of street lights. | 3/9/2018 2:17 PM |

Q22 How do you currently get information about open spaces, recreational opportunities and events in Sturbridge? (Check all that apply)





| ANSWER CHOICES | RESPONSES | S |
|---|-----------|-----|
| Word of mouth through family, friends, neighbors, etc. | 64% | 138 |
| Facebook | 50% | 107 |
| Local newspapers such as the Sturbridge Villager or Quaboag Current | 47% | 101 |
| Directly from the Town of Sturbridge website | 37% | 79 |
| Flyers and signs around town | 35% | 75 |

| Internet search | 27% | 57 |
|--|-----|----|
| Information from community groups or leagues | 26% | 55 |
| Recreation Commission or Conservation Commission listserve | 15% | 32 |
| Teachers and coaches | 12% | 26 |
| School listserve | 10% | 21 |
| Police and Fire officials | 5% | 10 |
| don't look for information | 4% | 9 |
| Twitter | 2% | 4 |
| Total Respondents: 215 | | |

Q23 Additional Comments: Please use this opportunity to submit any additional comments that you feel are important to Sturbridge's open space and recreation planning and protection efforts. Your input is highly valued.

Answered: 52 Skipped: 186

| # | RESPONSES | DATE |
|----|---|--------------------|
| 1 | Need to get rid of current CPA Committee and get some people that tell the truth along with open space group | 4/2/2018 3:44 PM |
| 2 | A dog park would be a good added assets | 3/30/2018 1:42 PM |
| 3 | Sturbridge is doing very well in this area and has been doing so for quite some time. We should be proud of what we have accomplished. | 3/30/2018 12:16 PM |
| 4 | Mountain bike trail system | 3/29/2018 6:59 PM |
| 5 | I would love to see access for ADULT swimming | 3/26/2018 5:59 PM |
| 6 | Please consider adding a skatepark back into the recreation spaces. | 3/25/2018 10:41 PM |
| 7 | I feel this survey is much too long and complex to get useful input. | 3/25/2018 6:32 PM |
| 8 | Remove telephone polls from sidewalks. Reopen Hobbs Brook trail to link Hall Road with the Town Common. | 3/25/2018 3:53 PM |
| 9 | I would love to see a dog park | 3/25/2018 12:17 PM |
| 10 | I just want to say how disgusted I am that the farm land on Douty Road is being developed. | 3/25/2018 8:44 AM |
| 11 | Noticed that the members listed at the beginning of this survey only included Open Space members and not Recreation members? Recreation members should be helping with this. | 3/24/2018 8:15 AM |
| 12 | The town needs to be more engaging, with more energy. The lighting in town seems very dead. Town needs to advance with time. There is nothing to do in town for late hours. | 3/23/2018 5:13 PM |
| 13 | Improve communication about events around town. Promote existing spaces better. I didn't know about more than half of these places and have lived in town for 10 years. | 3/23/2018 3:48 PM |
| 14 | A big part of why we moved to and chose to raise our family in Sturbridge is the country setting with access to hiking, biking, local farms and csas as well as a good school system with activities, parks, beaches etc. I was pleasantly surprised with the amount of activities at the town common and library and the free admission to osv. Most of our open space ise is daily to weekly in nice weather and less in the winter (which is where a rec enter might be nice). I would support the improvement and/or expansion of all of these. | 3/22/2018 9:35 PM |
| 15 | need sports fields for kids, particularly soccer | 3/22/2018 9:25 PM |
| 16 | One fifth of the town is already dedicated to open space. I will not support any further efforts to purchase additional acreage for that purpose. I also feel that any more athletic fields should not be built with tax payer dollars. The leagues that desire the fields should be fund raising and seeking grants to fulfill their needs. | 3/22/2018 3:45 PM |
| 17 | I do not understand the push for more ball fields. When our children were younger there were enough and we had many more children in town. | 3/21/2018 3:50 PM |
| 18 | Your high taxes are pushing the senior citizens out of this town. Where is that on your survey? | 3/21/2018 11:48 AM |
| 19 | I would like to recommend the possibility or idea of getting a different quote/estimate from a different company to construct the fields and other facilities for the Town Barn Athletic area. I know some other companies may be able to bring the cost down to around \$1-2 million instead of the \$4-6 million. \$1-2 million also seems more reasonable a figure, maybe even less, for what they're trying to accomplish within the plan. Unless the fields were turf, \$4-6 million seems unreasonably high. | 3/21/2018 6:43 AM |

| As disc golf course would be an excellent use of open space with very low en Charlton has the buffumville dam which creates great foot traffic and can eas Sturbridge does has 1 disc golf course and rapacallion which is also a great anothe spot of wooded land would ensure no development, a great choice for golf or hike and enjoy the land. There are disc golf courses that charge a sm. 5\$ for players only, this could be used as a way to recoup any expenses the which is very minimal. | ily be maintained. acility but utilizing r people to either disc all admission feee of |
|--|---|
| Thank you for the opportunity to answer these questions. As I said above, No We can get generic anywhere. More development makes me so sad. I just m year and a half ago and I see so many 'progress' opinions. I don't think I defi more generic businesses accessible in town. I belong to both the Sturbridge Facebook pages Southbridge seems to love their town and unfortunately, participants seem to complain a lot. This is a beautiful town and I'm so proud will be erased by people who do t appreciate where they are. Again, thank you | oved here from CA a ne progress as having and the Southbridge Sturbridge FB of it. My fear is, that |
| Better websites to promote events. Improve town signage for businesses and | I public areas. 3/20/2018 2:15 PM |
| Please build an off leash dog park in Sturbridge! | 3/19/2018 9:51 PM |
| There's a group of folks whose only hobbies are vicariously living through the need to spend their own resources to pursue their hobbies, rather than lever the town while creating ecological problems and pushing to clog residential rebarn fields; leave the Plimpton property alone! | aging a tax burden on |
| Youth sports fields are desperately needed. | 3/19/2018 3:29 PM |
| Addition to Town Barn athletic fields would need a 2nd point of entry. | 3/19/2018 3:16 PM |
| Dog Park is desprately needed. World.class baseball/football/ Lacrosse/ soci generate a big revenue stream. | per fields could 3/19/2018 2:41 PM |
| I would rather see town money spent on good networks of sidewalks than an Fiske Hill and it is dangerous to walk to a neighbor's house or to walk your do shoulder. I'd love to see a sidewalk on this road so we can walk to businesse | ng because there is no |
| Capitalize on what we have, and cut a deal with outdoor enthusiast entrepres access to our trails system for biking, snow showing, cross country skiing, et | |
| I think Sturbridge has a lot of great facilities that have untapped potential. I'd upgraded rather than adding new facilities. A splash park, bike trails, and sid would also provide more, low cost options. | |
| This town is in desperate need for a nice public beach the rec area doesn't black and sketchy and it is more of a day camp/babysitting rather than a bea need a walker pond beach but one that everyone in town could use. | |
| While I think open space, walking trails, and other passive-recreation propert think Sturbridge has enough of those. I think we need playgrounds (Burgess overcrowded and off-limits during school and after school because of the after also believe we need more dedicated fields for youth sports, especially in an is trying to get our youth alternatives to electronics. | is great, but er-school program). I |
| I would love more family focused areas. Not everyone plays sports but being families would be nice. | more welcome to 3/14/2018 5:12 PM |
| We have many narrow roads that are dangerous to walk or bike on. This mal difficult and it also makes informal interaction with your neighbors nearly imp meet new people in town because of this. | |
| We need a dog park. | 3/13/2018 1:44 PM |
| 36 Have I said dog park? ;) | 3/13/2018 11:23 AM |
| The days of people visiting Sturbridge as a tourist destination are waning. But LIVE IN, and we can continue to improve its appeal to families by improving | |

| 52 | I would love to have a dog park in town | 3/9/2018 2:13 PM |
|----------|---|---|
| 51 | I believe that this town would benefit by making the town more pleasing to drive through. We promote Sturbridge of being this lovely historic place, but driving down RT 20 to Brimfield looks rundown. Something needs to be done to make this town look better. | 3/9/2018 2:17 PM |
| 50 | Went to a hockey tournament in Hyannis. They had a great rec facility: 2 ice rinks, gym, pool, pool tables and ping pong. It was full of kids. I know this sort of thing would cost a lot, but something like this, in an area kids could safely walk/ride bikes would make this town a superb place to live! | 3/9/2018 2:32 PM |
| 9 | We really need a basketball facility. We have a great program in town with lots of talented student athletes but access to indoor courts is extremely difficult to gain. | 3/9/2018 2:50 PM |
| 8 | Expansion of recreational fields is vital for our children and to allow our town to host tournaments. | 3/9/2018 4:38 PM |
| 7 | The town should consider building a NEW Community Recreation Center - offering activities for all ages to encourage healthy and active behaviors - indoor swimming, gym, running track, activity rooms, community kitchen, library extension, weight room, etc. | 3/9/2018 5:34 PM |
| 16 | I have only lived in Sturbridge for about 10 months so am not familiar with all of the town offerings. In general I am very happy with the town; however, my one major complaint is lack of paces to walk or bike from my home (off of rt 148). I would never even consider letting my children ride a bike on our road, nor would I do so myself. I live close enough to downtown that I would be able to do so if there were sidewalks or bike lanes, so this is my top priority for town development. | 3/9/2018 10:46 PM |
| | to provide opportunities to diversify outdoor activities, not destroy open spaces to make athletic fields and traffic problems. | |
| 14 15 | The river running through town is under appreciated. Look at the success of the Lion's canoe race. We don't need more athletic fields. We need access to and awareness of public spaces. We need | 3/10/2018 2:23 PM 3/10/2018 10:58 AM |
| 13 | I support ANY type of youth center that offers positive and healthy (physically, mentally and all types of healthy) outlets - I am a child development professional and run a grief support center for youth in Worcester. Speaking from professional experience, structured and unstructured activity options are both valuable in building social-emotional resilience in youth! And physical activity is such a healthy coping activity! I am a firm believer in giving youth all opportunities to develop healthy habits and resilience to carry into adulthood! | 3/10/2018 8:26 PM |
| 2 | The amount of money and energy our town puts into athletic fields is embarrassingly poor. We are destroying the middle and high school fields using them for rec soccer and TRY Soccer has no decent place to play other than a donated brimfield field that is in crappy condition. Even an indoor facility would bring in tons of money with the regional club soccer teams in this area. From what I have been told, every attempt to bring in such a place or every attempt to get more adequate fields is met with resistance or land purchased with idea of fields and then repurposed. We are a big town with a tremendous athlete population and don't have pride in playing and/or training fields. Many friends that live in surrounding towns have also mentioned how pathetic our town is when it comes to providing for our young athletes. SMH if I could do over and have moved into another town I just might have picked a town that supports youth athletics. | 3/10/2018 9:08 PM |
| 1 | The part of the survey that asked that I rate from 1 to 5 the level of importance of activities in our town did not function properly and would not let me rate them. | 3/10/2018 10:43 PM |
| 10 | I think the town needs to buy and keep as much land as possible to preserve for wildlife. Too much is already lost to developers. | 3/10/2018 11:14 PM |
| 9 | You can have fields without paving a parking lot or putting in basket ball / tennis courts we already have that at cedar street. But we don't have actual fields. | 3/11/2018 7:16 AM |
| | To be clear I DO NOT support any recreation that eliminates any resident of Sturbridge from using, such as youth fields. We have enough of them. I would rather have an open area where ANYONE can play, home, bike etc. Sidewalks are a big part of what Sturbridge is missing. I go to my hometown frequently where there are sidewalks everywhere and I can walk with my kids anywhere. I would like that in my town. | |